### **Hall of Justice Replacement – Overview**

- Location existing Hall of Justice at 7<sup>th</sup> and Bryant
  - 607,000 ft<sup>2</sup>, constructed in 1958, additions in 1979 & 1985
  - Shared by Superior Court (Criminal), Sheriff (Jail #1 and 2), District Attorney, Public Defender, Adult Probation, Police Headquarters & Investigations, and Medical Examiner
- Scope retrofit and modernize key facility of criminal justice system
  - Criminal justice agency budgets represent about 25% of General Fund
  - \$700M/yr = \$21 Billion (2006 Dollars) over 30 years
- Current Status Project Development and Programming
- Cost − \$801m (preliminary)
- Proposed Financing \$600m G.O. Bond + \$200m State funds



#### Health & Safety Concerns

- Seismic Hazard Rating 3
  - Expect significant damage in major earthquake
- Non conforming fire & life safety systems
- Poor accessibility for persons with disabilities
- Obsolete systems: HVAC, Data, Telecom
- Future abatement of hazardous materials

#### **Functional Concerns**

- HOJ is about half the size needed to meet current standards
- Obsolete layout limits functions and security



#### **Project Accomplishments**

- Defined Project Goals:
  - Provide safe, functional & adequately sized facilities
  - Co-locate departments to enhance services & contain costs
  - Support high quality justice system that San Francisco deserves

#### Developed Program:

- Identified current staff and space by dept./division
- Developed staff and space forecasts to 2022
- Evaluated potential operational & technological changes
- Identified justice agency adjacencies that impact productivity

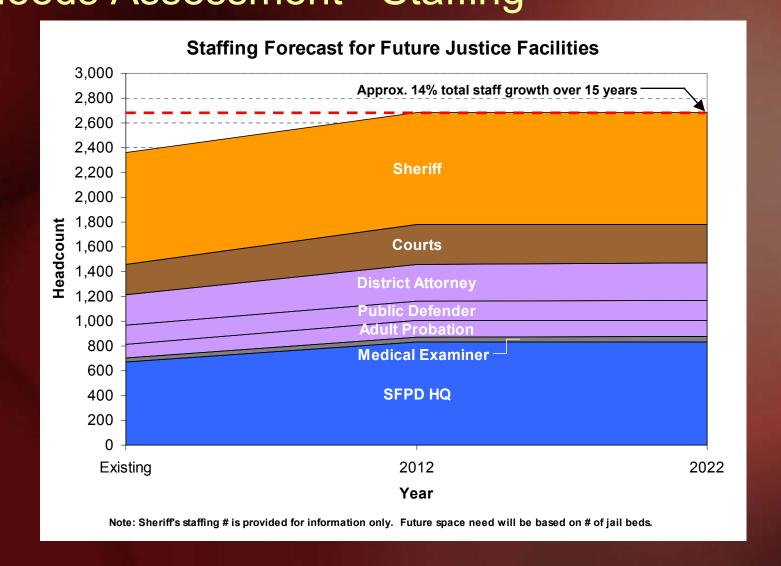


#### Project Accomplishments (continued)

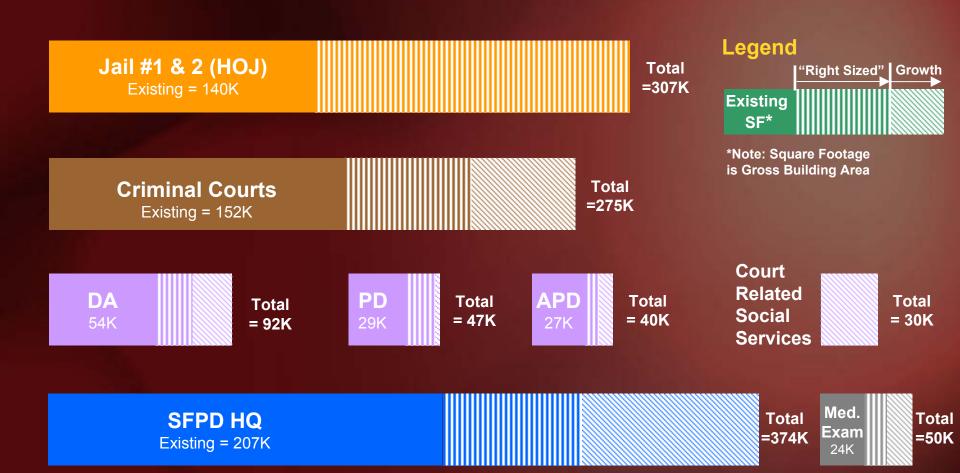
- Developed Scenarios & Screened Sites
  - Developed alternative scenarios to replace HOJ
  - Identified & screened candidate sites
  - Developed 5 options for most promising scenario, reusing HOJ site
  - Compared feasibility and risk of options
  - Identified 3 most promising options and issues for further study



# Hall of Justice Replacement Needs Assessment - Staffing



#### Space Forecast to Year 2022



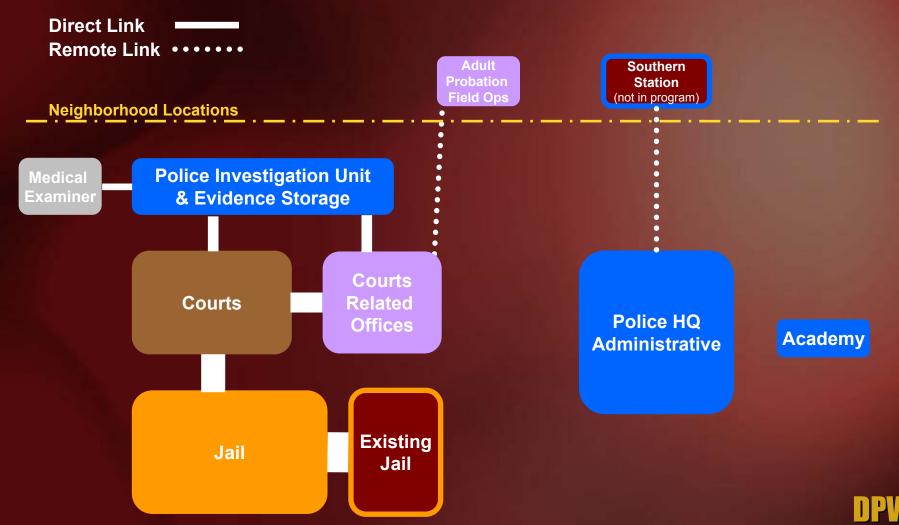
PW

3/1/2007

**Justice Facilities Improvement Program** 

## **Hall of Justice Replacement**

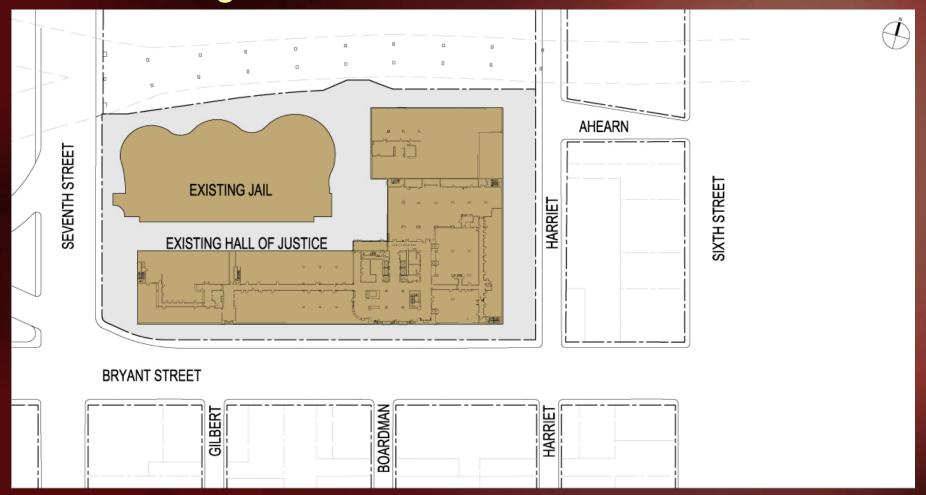
#### Physical Adjacencies



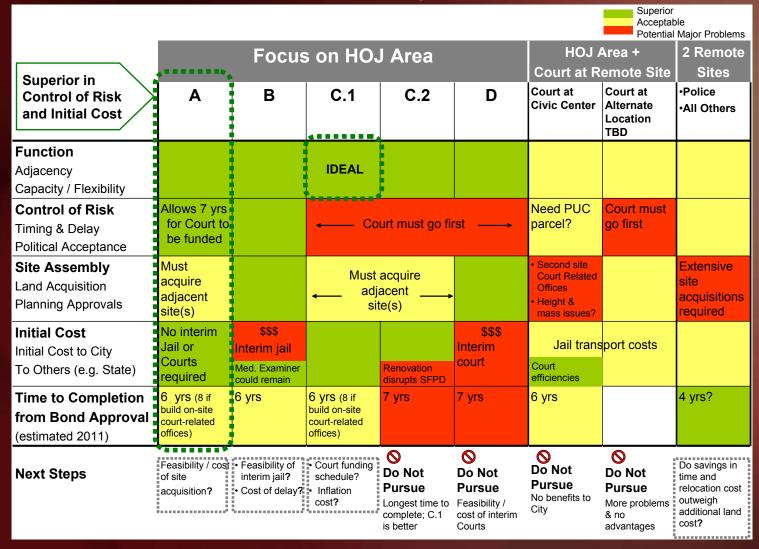
3/1/2007

7

**Existing HOJ** 



# Hall of Justice Replacement - Options Comparison of Feasibility & Risk



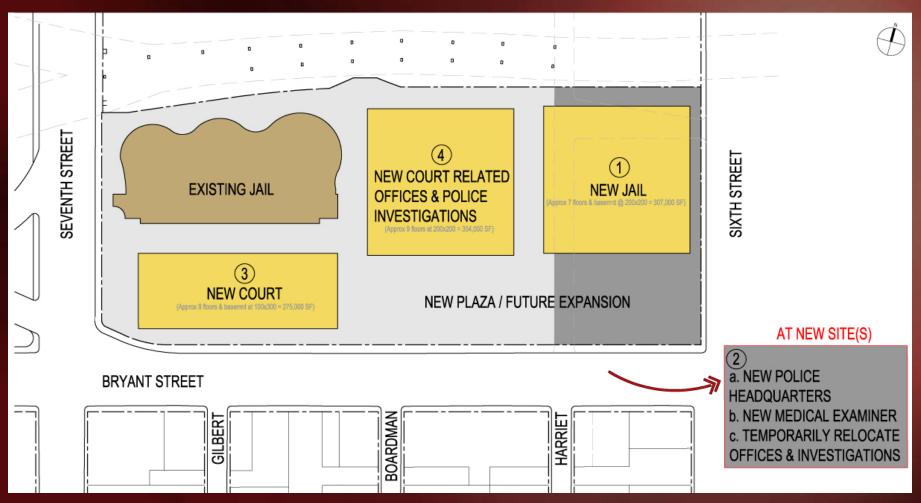
# Hall of Justice Replacement – 3 Options

**HOJ Option B** 



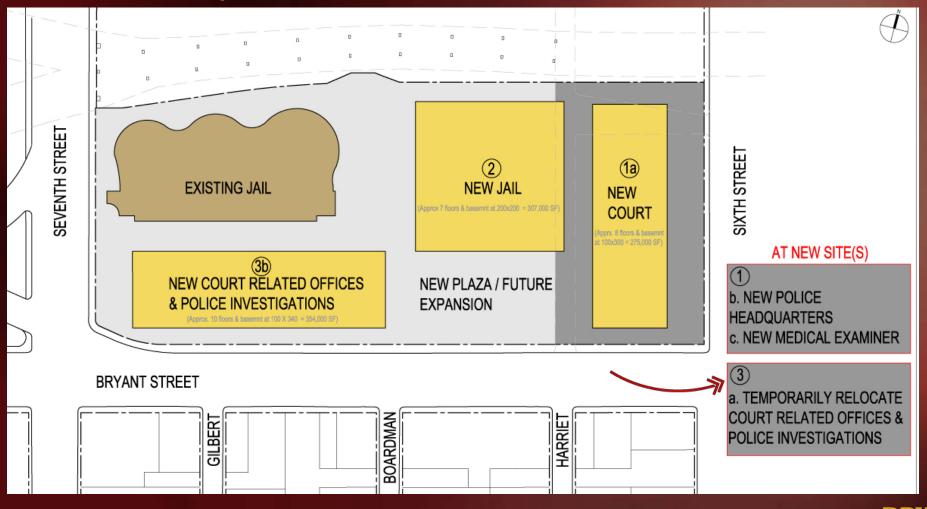
# Hall of Justice Replacement – 3 Options

**HOJ Option A** 



## Hall of Justice Replacement – 3 Options

**HOJ Option C1** 



#### Milestone Schedule

1.	Assess	space	needs	& sites
----	--------	-------	-------	---------

8. Construct Phase 3

Oct 2005 – Mar 2007

July 2007 – June 2008

July 2008 – June 2010

Nov 2010

Jan 2011 – June 2012

July 2012 – June 2014

July 2014 – June 2016

July 2016 – June 2018

#### **Justice Facilities Improvement Program**

Right-size Courts per master plan & CA standards

Capital Plan 2007-2016

# Hall of Justice Replacement Program Budget Issues & Risks

Right-size Courts per master plan & CA standards 1	72,000,000
Adjust unit prices to current year data	35,000,000
Capital Plan 2008-2017 (Draft)	801,000,000
Rightsizing	
Right-size Jails 1 & 2 per CA standards <sup>1</sup>	70,000,000
Right-size OCME, CRO, & SFPD per accreditation & benchmarks <sup>1</sup>	15,000,000
Additional space risk:	
Projected staff growth to 2022	90,000,000
Court related social services - lease spaces	20,000,000
Fleet parking structures in lieu of leased lots	40,000,000
Schedule impacts of reuse of HOJ site <sup>2</sup>	
Escalation for phased construction at HOJ site	25,000,000
Temporary relocation, phased demo, & interim remodels	70,000,000
Escalation risk:	
Escalation @ 7% vs. 5%	170,000,000
Escalation @ 9% vs. 7%	190,000,000
Delivery method risks/opportunities	
Program-wide delay or acceleration - 1 year @ 5%	+/- 55,000,000
Acquisition of offices in lieu of new construction	(40,000,000)

#### **Foot Notes:**

694,000,000

72 000 000

- Right-size factor of 30% in original 1997 study is insufficient
- <sup>2</sup> Capital Plan assumes simultaneous construction at 2 new sites



City's Next Steps: FY07-08

#### Evaluate:

- Feasibility & cost of site acquisitions
- Feasibility & cost of interim jail facilities
- Probable timing of State Court funding
- Acquisition of facilities vs. build new facilities
- Operations impacts of consolidated vs. separate sites
- Ratio of lifecycle costs to initial costs
- Alternative project delivery methods & schedules

Develop and endorse a preferred program for purposes of environmental review



**Justice Facilities Improvement Program** 

# **Hall of Justice Replacement**

**Questions?** 

3/1/2007