



DIVISION OVERVIEW

Building Design & Construction

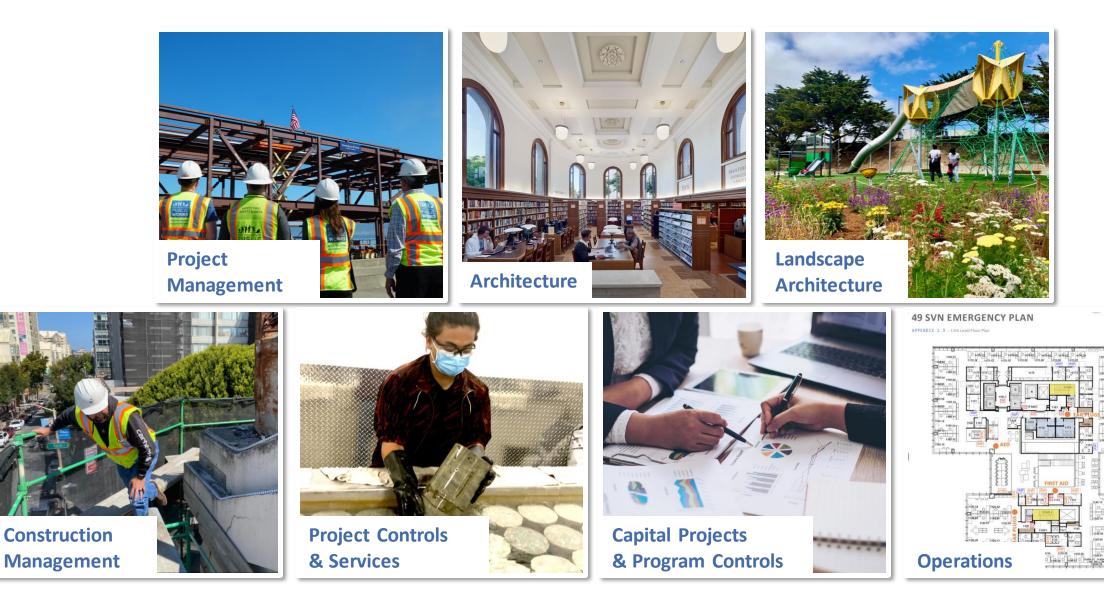
Ron Alameida – City Architect and Deputy Director Public Works Commission Meeting – September 2, 2022



Scan to see our project portfolio! sfpublicworks.org/bdcportfolio



Division Structure



Bureau of Project Management Building Design & Construction







Schedule



Regulations





Bureau of Project Management Current Major Programs



Earthquake Safety and Emergency Response (ESER) Program



Public Health & Safety Bond



SFMTA-Sponsored Projects



HSH Shelter Projects



SF Arts Commission Projects








Glen Canyon Rec Center, Seismic Upgrade & Renovation, 2018 PUBLIC WORKS Photos Courtesy of Brian Wong Photography













Bureau of Landscape Architecture Major Areas of Practice



Civic Building Landscapes





Parks and Recreation







Community Gardens








Bureau of Landscape Architecture





Bureau of Landscape Architecture





Bureau of Landscape Architecture Emerging Programs



12

Bureau of Construction Management





Project Controls and Services

Prepare Project Manuals and Bid Documents	Coordinate Scopes of Work and Manage Task Orders	Preparations for As-Needed Consultant Services	Manage As-Needed Construction Services	Review Environmental Requirements, Project Specs and Support	Coordinate Hazardous Abatement
Manage Materials Testing Services, Plans and Proposals	Perform Lab and Field Materials Testing	Review Construction Materials Submittals	Coordinate Contractor Evaluation Program	Track Payroll Records and Project Information	



Capital Project & Program Controls

Principally responsible for providing financial management and strategic support to capital projects and programs.

ESER 2020

The ESER 2020 budget is \$628,500,000 and the total app the two bond sales to date. The following is a summary component:

Bond Components and Projects	Bond Authorized Amount	Bond Component Budget	Appro
Emergency Firefighting Water System	151,500,000	151,170,852	
Neighborhood Fire Stations & Support Facilities	275,000,000	270,827,260	
District Police Stations & Support Facilities	121,000,000	119,163,994	
Disaster Response Facilities	70,000,000	68,937,848	
9-1-1 Response Facilities	9,000,000	8,863,438	
Oversight, Accountability & Cost of Issuance		9,536,608	
TOTAL	628,500,000	628,500,000	1

PeopleSoft financial data as of 10/25/202

The Accountability reports for the first and second bond sa http://www.sfearthquakesafety.org/eser-reports.html.

Expenditures and Encumbrances

The ESER 2020 expenditures and encumbrances are \$2,5 The expenditures represent 2% of the total current appr



Ronald Alameida, Deputy Director & City Architect | Building Design & Construction ronald.alameida@sfdpw.org | T. 628.271.3075 | 49 South Van Ness Ave. Suite 1600, San Francisco, CA 94103

The Earthquake Safety and Emergency Response Bond Program 2010, 2014 & 2020

Quarterly Status Report

October through December 2021



Fireboat Station 35 at Pier 22%

Prepared for the:

- Office of the Chief Medical Examiner
- Department of Emergency Management
- San Francisco Fire Department
- San Francisco Police Department
- Public Utilities Commission
- Recreation and Parks Department

Submitted by Charles Higueras, FAIA Program Manager



Operations

Principally responsible for managing division-wide business administrative functions:

- Overhead budget management
- Procurement
- Personnel
- Safety
- Office Management





Questions?



sfpublicworks.org